

Sponsorship Program

GEORGIA WORLD CONGRESS CENTER Atlanta, GA









FACILITY OVERVIEW

Provided by: https://www.gwcca.org/about-the-gwcca/

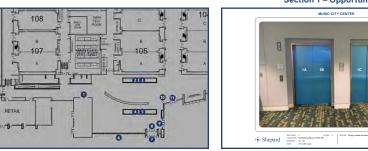
The Georgia World Congress Center Authority (GWCCA) was established in 1971 to oversee development of an international trade and exhibition center in Atlanta that today is known as the Georgia World Congress Center. Along with the convention center, GWCCA's ever-evolving campus spans 220-plus acres and includes Centennial Olympic Park, the lasting legacy of the 1996 Summer Olympic Games, Mercedes-Benz Stadium, home of the Atlanta Falcons and Atlanta United and, opening in 2022, GWCCA's headquarter hotel Signia Hilton.

FACILITY GRAPHIC INSTALLATION POLICY—Shepard can produce 100% of all graphics for GWCCA. As required by facility policy, a Shepard representative will install all graphic elements within the facility. All graphic and structure elements will need to be presented to KICC prior to installation for review and approval.



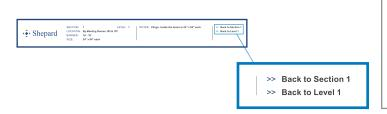
DIRECTIONS

- 1. Opportunities for graphics are available in the grey shaded areas within the floorplan.
- 2. When you click on a particular grey shaded section on a floorplan, you will be linked the full numbered listing of graphic opportunities within that area.
- 3. From the location, you may choose any numbered element to review the exact location of the graphic opportunity.





5. The bottom RIGHT corner also allows you to navigate back to previous sections or levels.

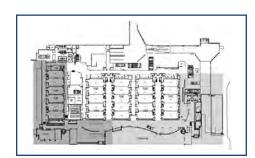


GRAPHIC PRODUCTION

Please be mindful of your graphic submission deadlines as indicated in your event contract with Shepard. Late submission of graphic orders may incur late fees. Please be sure to review your deadline dates on the provided Critical Path. You may also review these dates with your Account Executive.

Shepard strives to provide you and your exhibitors with quality service and graphic production. To ensure that graphics are produced in the highest quality, we ask that you review the Graphic Guidelines when submitting artwork for production.

NOTE: Please contact your account executive or sales associate for a copy of the Shepard Graphic Guidelines.



4. At the bottom of each page frame, you will find information about the specific opportunities within your image (section location, banner (graphic number), size (graphic size), and notes.





Click on the dark blue circle button with the white letter 'A' to view detailed plans of each level.



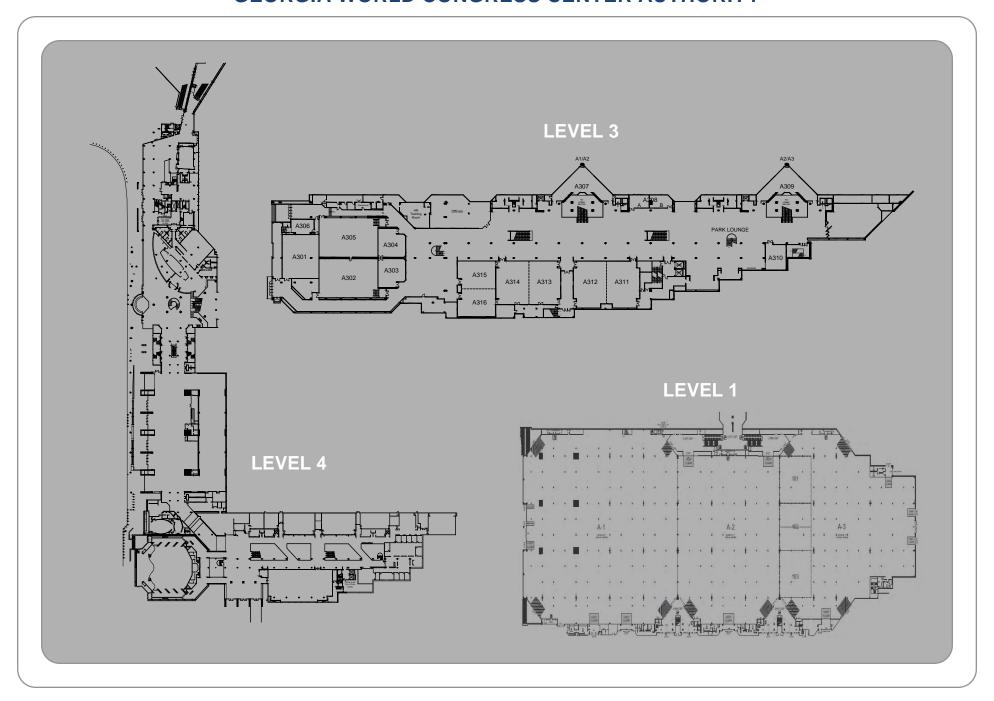
ADDRESS: 285 Andrew Young International Blvd NW,

Atlanta, GA 30313

PHONE: 404-223-4000

LEVEL: ALL SECTION: ALL LOCATION: ALL







ADDRESS: 285 Andrew Young International Blvd NW,

Atlanta, GA 30313


PHONE: 404-223-4000

LEVEL: 1, 3, 4

SECTION: A1, A3, A4A, A4B, E1A

LOCATION: Lobby







ADDRESS: 285 Andrew Young International Blvd NW,

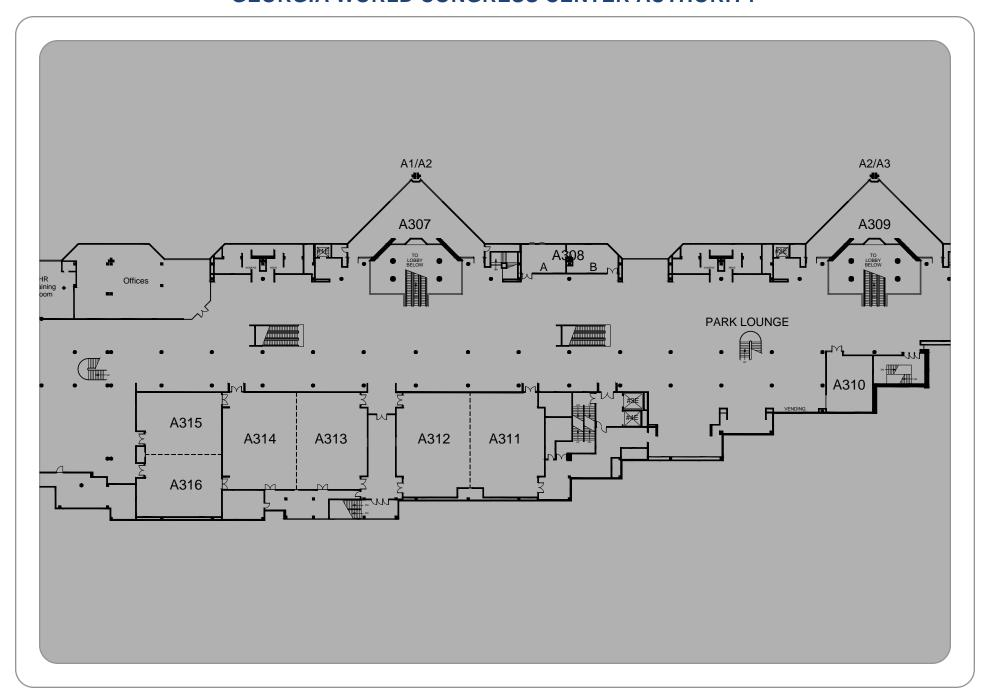
Atlanta, GA 30313

PHONE: 404-223-4000

LEVEL: 1
SECTION: A1

LOCATION: Exhibit Hall







ADDRESS: 285 Andrew Young International Blvd NW,

Atlanta, GA 30313


PHONE: 404-223-4000

LEVEL: 3

SECTION: A3

LOCATION: Lobby







ADDRESS: 285 Andrew Young International Blvd NW,

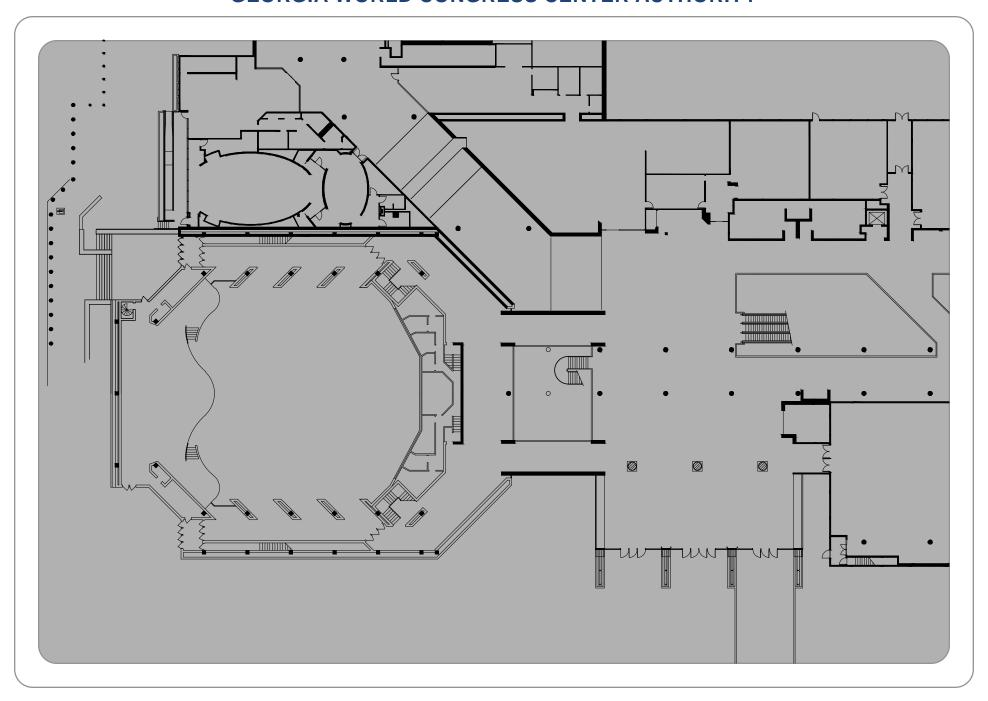
Atlanta, GA 30313

PHONE: 404-223-4000

LEVEL: 3
SECTION: A3

LOCATION: Lobby Lightbox Locations







ADDRESS: 285 Andrew Young International Blvd NW,

Atlanta, GA 30313

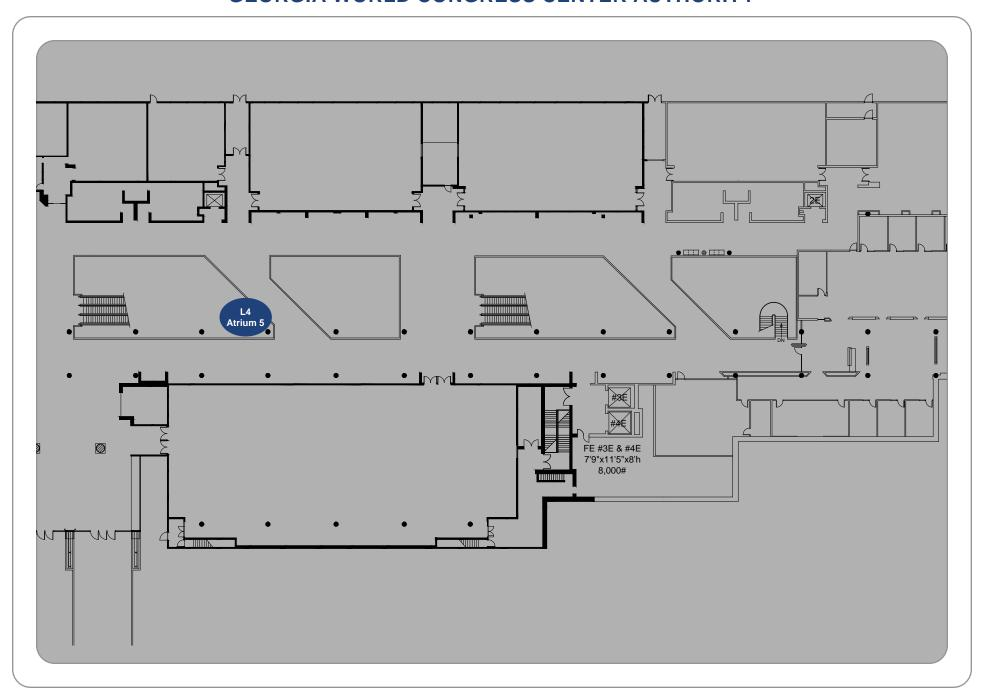
PHONE: 404-223-4000

LEVEL:

SECTION: A4A

LOCATION: Lobby & Exterior







ADDRESS: 285 Andrew Young International Blvd NW,

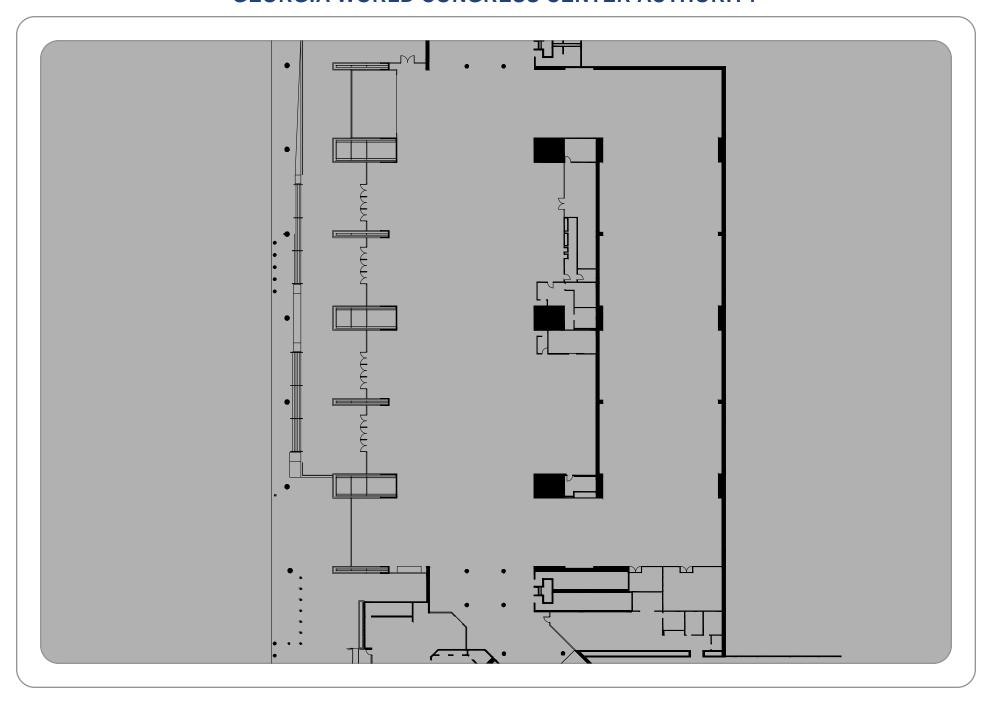
Atlanta, GA 30313

PHONE: 404-223-4000

LEVEL: 4

SECTION: A4B
LOCATION: Lobby







ADDRESS: 285 Andrew Young International Blvd NW,

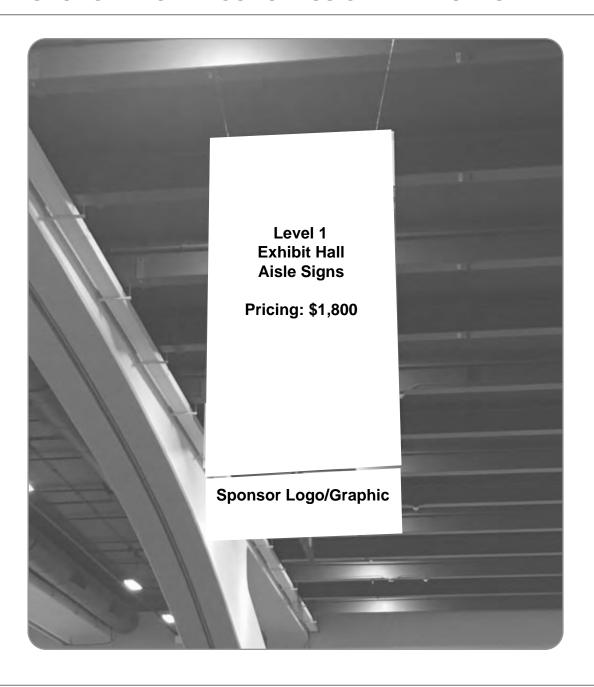
Atlanta, GA 30313

PHONE: 404-223-4000

LEVEL: 4

SECTION: **E1A**LOCATION: **Lobby**





LEVEL: 1



SECTION: A1

LOCATION: Building A - Exhibit Hall
BANNER: Level 1 Exhibit Hall Expo Signs

SIZE: 4' x 2'

NOTES: Material: Foamcore with grommets, double

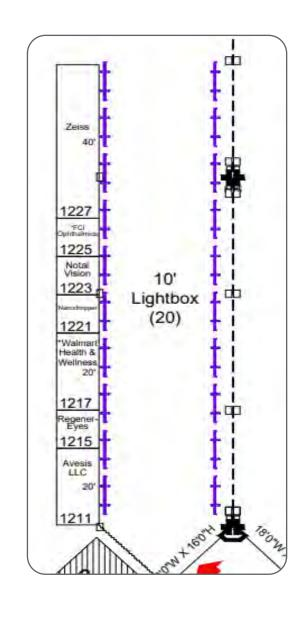
sided.





Exhibit Hall Lightboxes

A quantity of 20 individual 10'x8' boxes are available. Please indicate which Lighbox location you wish to reserve when ordering (see options on the right).





SECTION: A3

LOCATION: Building A

BANNER: Exhibit Hall Lightboxes

LEVEL: 1

SIZE: 10' x 8' QTY: 20

NOTES: Backlit Fabric Wall, single sided.

20 opportunities available in exhibit hall.

A quantity of 2 - 10'x8' units can be combined to

make 1 - 20'x8' unit.







SECTION: A1

LOCATION: Building A Exhibit Hall

BANNER: Floor Markers
SIZE: 2'x2', 3'x3', and 4'x4'

LEVEL: 1

NOTES: Material: Floor cling, single sided.

Quantity available and location placement may

vary.








SECTION: A3

LOCATION: Building A

BANNER: Level 3 - Banner 2

SIZE: 25' x 8' NOTES: Material: Vinyl banner/Cling, single sided. Pole pockets top and bottom.





LEVEL: 3



SECTION: A3

LOCATION: Building A
BANNER: Level 3 - Banner 4

SIZE: 13' x 8'

NOTES: Material: Cling, single sided.





LEVEL: 3




SECTION: A3

LOCATION: Building A
BANNER: Level 3 - Banner 5

SIZE: 13' x 8'

NOTES: Material: Vinyl banner/Cling, single sided.
Pole pockets top and bottom.







SECTION: A3

BANNER:

SIZE:

LOCATION: Building A

6'4" x 18'


Level 3 - Column 1 & Column 2

LEVEL: 3

NOTES: Material: Vinyl wrap column with velcro seam.

Single Sided. Monitor obstruction.





LEVEL: 3



SECTION: A3

LOCATION: Building A


BANNER: Level 3 - Column 3

SIZE: 6'4" x 18'

NOTES: Material: Vinyl wrap column with velcro seam.

Single Sided.





LEVEL: 3



SECTION: A3

LOCATION: Building A

BANNER: Level 3 - Column 5

SIZE: 6'4" x 18' ea.

NOTES: Material: Vinyl wrap column with velcro seam.

Single Sided.







SECTION: A3 LEVEL: 3

LOCATION: Building A

BANNER: Escalator Hand Rail Cling - Level 3 to Lobby #1 & #2

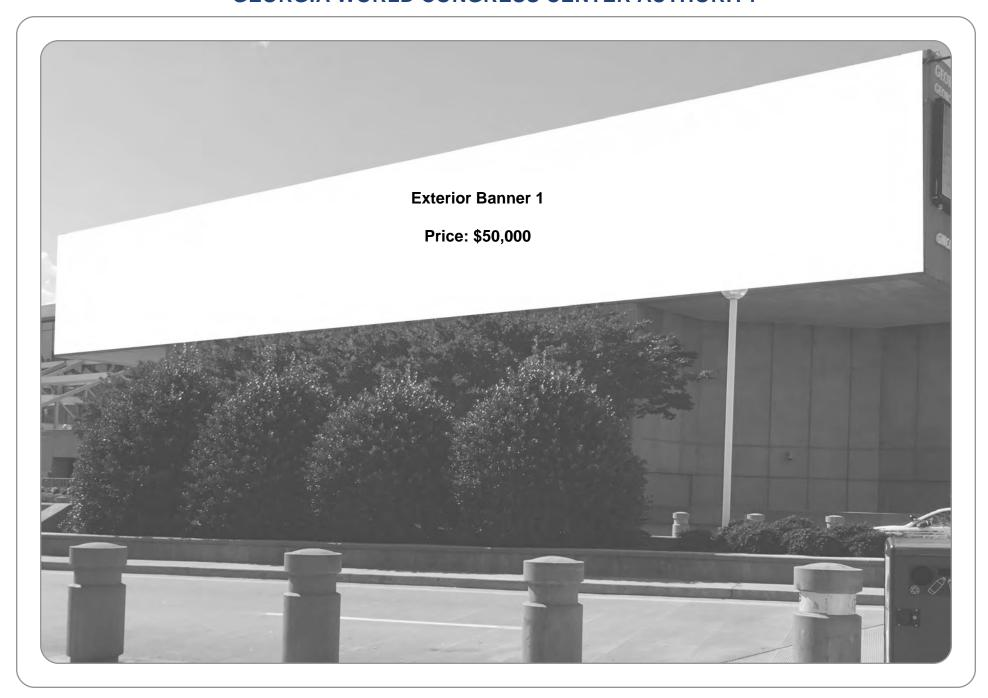
SIZE: 17" x 48' ea., QTY 2

NOTES: Material: Vinyl cling. Single Sided.

Scroll to the following page to view interior side

panel escalator cling opportunities.







SECTION: A4A

LEVEL: 4


LOCATION: Building A

BANNER: Exterior Logo Box Banner 1

SIZE: 80' x 20'

NOTES: Material: Vinyl banner/Mesh, single sided. Pole pockets top and bottom. Exterior Sign.







SECTION: A4A

LEVEL: 4


LOCATION: Building A

BANNER: Exterior Logo Box Banner 2

SIZE: 70' x 26'

NOTES: Material: Vinyl banner/Mesh, single sided. Pole pockets top and bottom. Exterior Sign.








SECTION: A4A LEVEL: 4

LOCATION: Building A BANNER: Exterior Logo Box Banner 3

SIZE: 50' x 26' NOTES: Material: Vinyl banner/Mesh, single sided. Pole pockets top and bottom. Exterior Sign.







SECTION: A4A

LEVEL: 4

NOTES: Material: Sintra, single or double sided. Exterior Sign.

LOCATION: Building A

BANNER: Exterior Logo Box Banner 1

SIZE: 6' x 8'







SECTION: A4A

LEVEL: 4

LOCATION: Building A

BANNER: Exterior Logo Box Banner 2

SIZE: 6' x 8'

NOTES: Material: Sintra, single or double sided. Exterior Sign.







SECTION: A4A

LOCATION: Building A

Exterior Logo Box Banner 3

LEVEL: 4

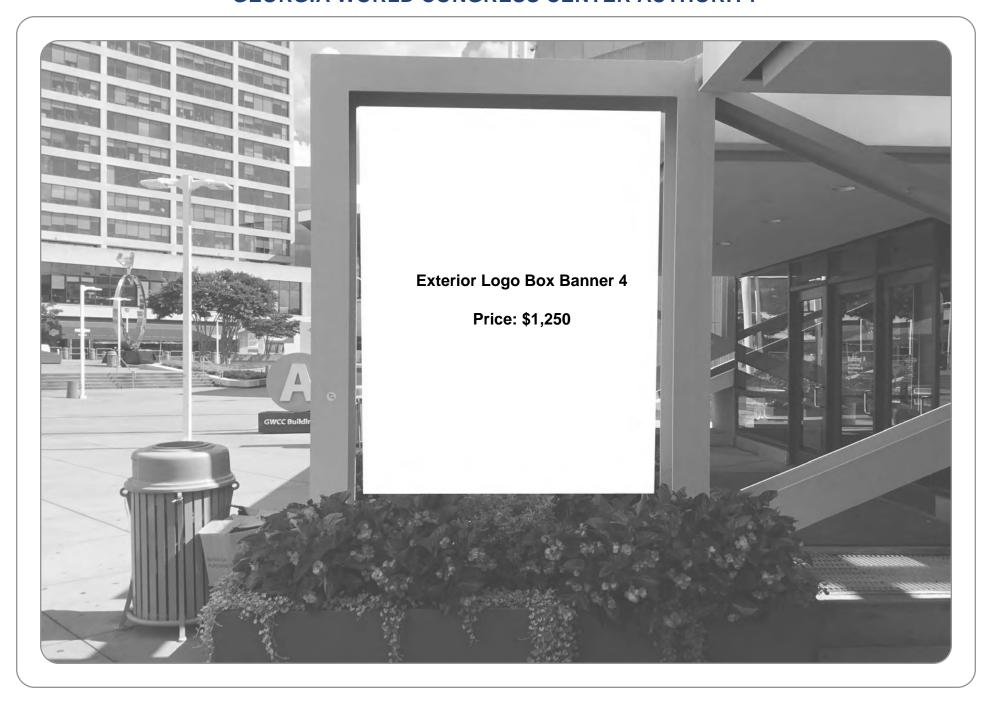
NOTES: Material: Sintra, single or double sided. Exterior

Sign

SIZE: 6' x 8'

BANNER:







SECTION: A4A

BANNER:

SIZE:

LOCATION: Building A

6' x 8'

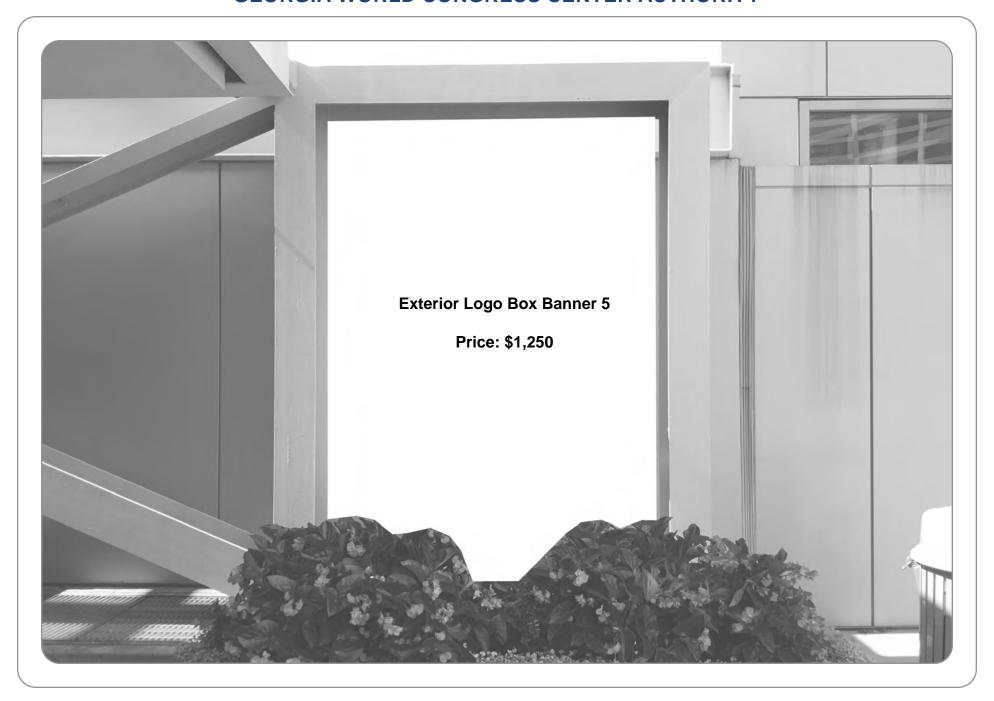
Exterior Logo Box Banner 4

LEVEL: 4

NOTES: Material: Sintra, single or double sided. Exterior

Sign.







SECTION: A4A

BANNER:

SIZE:

LOCATION: Building A

6' x 8'


LEVEL: 4

NOTES: Material: Sintra, single or double sided. Exterior

Sign.

Exterior Logo Box Banner 5







SECTION: A4A

LEVEL: 4

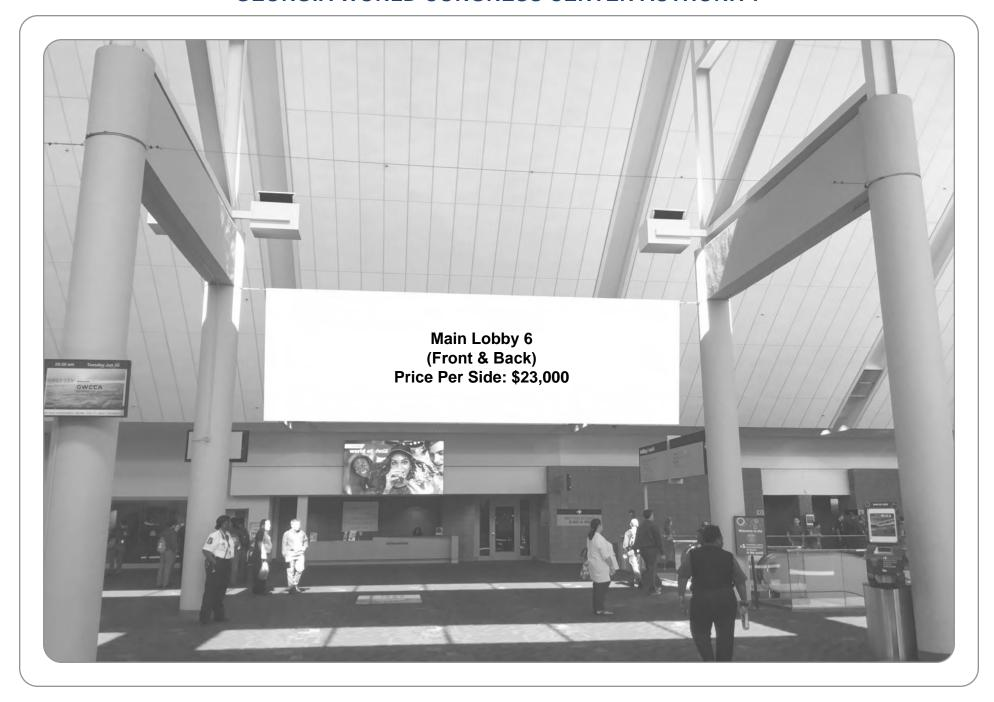
NOTES: Material: Sintra, single sided. Exterior Sign

LOCATION: Building A

BANNER: Exterior Entrance Header 1 & 2

SIZE: 26'6" x 20" ea.







SECTION: A4A

LEVEL: 4


LOCATION: Building A

BANNER: Main Lobby 6 (Front & Back)

SIZE: 28' x 6'

NOTES: Material: Vinyl banner, double sided. Pole pockets top and bottom.







SECTION: A4A

LEVEL: 4

LOCATION: Building A

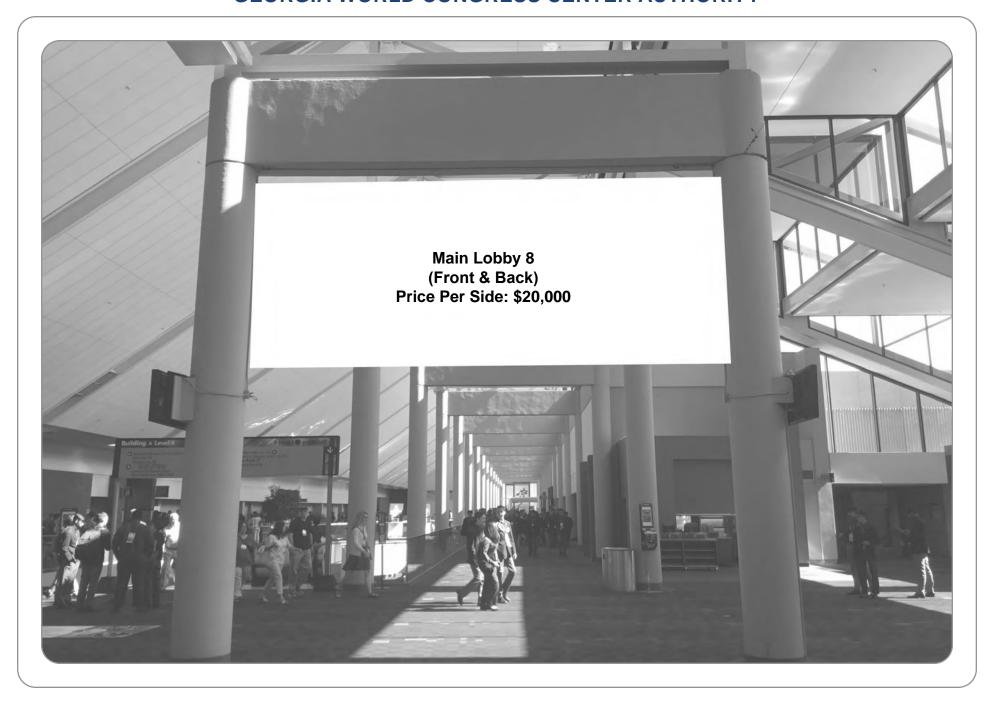
BANNER: Main Lobby 7 (Front & Back)

SIZE: 28' x 6'

NOTES: Material: Vinyl banner, double sided. Pole pock-

ets top and bottom.







SECTION: A4A

LEVEL: 4

LOCATION: Building A

BANNER: Main Lobby 8 (Front & Back)

SIZE: 18' x 6'

NOTES: Material: Vinyl banner, double sided. Pole pockets top and bottom.







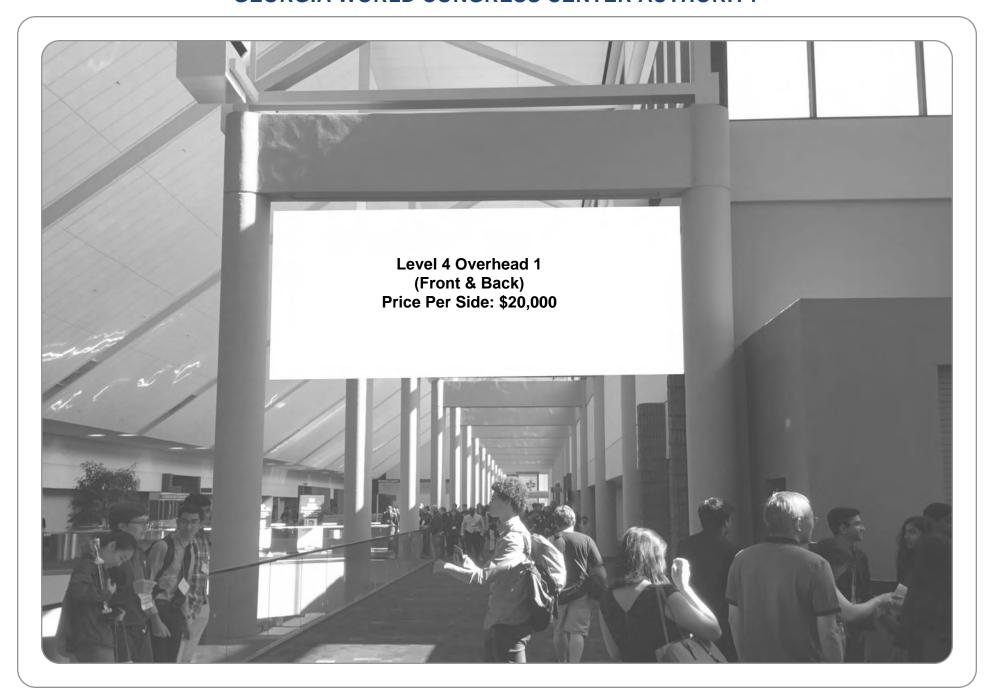
SECTION: A4A

LOCATION: Building A

BANNER: Main Lobby 9 (Front & Back)

SIZE: 18' x 6' NOTES: Material: Vinyl banner, double sided. Pole pockets top and bottom.





LEVEL: 4



SECTION: A4A

LOCATION: Building A

BANNER: Level 4 Overhead 1 (Front & Back)

SIZE: 18' x 6'

NOTES: Material: Vinyl banner, double sided. Pole pock-

ets top and bottom.





LEVEL: 4



SECTION: A4A

LOCATION: Building A

BANNER: Colonnade Banner 15 & Banner 16

SIZE: 3' x 8'

NOTES: Material: Vinyl banner, double sided. Pole pockets top and bottom.





LEVEL: 4



SECTION: A4A

LOCATION: Building A
BANNER: A4 Rampway 1

SIZE: 30' x 3'

NOTES: Material: Vinyl banner, double sided. Pole pock-





LEVEL: 4




SECTION: A4A

LOCATION: Building A
BANNER: A4 Rampway 2

SIZE: 30' x 3'





LEVEL: 4



SECTION: A4A


LOCATION: Building A

BANNER: **Column Facade 19-21**SIZE: 50.5' x 78.5" ea., QTY 4

NOTES: Material: Foamcore (4 sides - each side can be

separate graphic)





LEVEL: 4



SECTION: A4A

LOCATION: Building A

BANNER: Door Clings - D1-1, D1-2, D1-3, D1-4

SIZE: 2' x 2' ea., QTY 4

NOTES: Material: Cling. Double or Single Sided.







SECTION: A4A

LEVEL: 4

NOTES: Material: Cling. Double or Single Sided.

LOCATION: Building A

BANNER: Door Clings D2-1, D2-2, D2-3

SIZE: 2' x 2' ea., QTY 3







SECTION: A4A
LOCATION: Building A

Door Clings D3-1, D3-2, D3-3

2' x 2' ea., QTY 4

BANNER:

SIZE:

LEVEL: 4

NOTES. Mai

NOTES: Material: Cling. Double or Single Sided.

Doors to walkway to Omni Hotel at CNN Center.





LEVEL: 4



SECTION: A4A

LOCATION: Building A

BANNER: Hand Rail Clings Level 4 to 3 #1 & #2


SIZE: See above

NOTES: Material: Cling. (PhotoTex)

Scroll to the following page to view interior side

panel escalator cling opportunities.







SECTION: A4A LEVEL: 4

LOCATION: Building A

BANNER: Escalator Interior Clings Level 4 to 3 #1 & #2

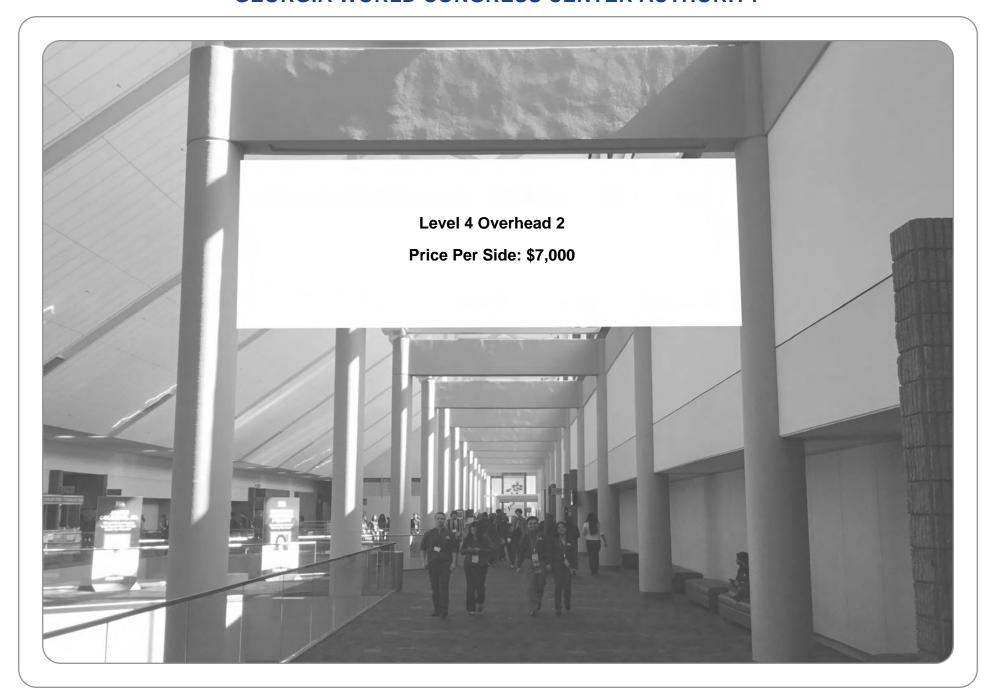
SIZE: See above

NOTES: Material: Cling. (PhotoTex)

Scroll to the previous page to view top hand rail

escalator cling opportunities.





LEVEL: 4



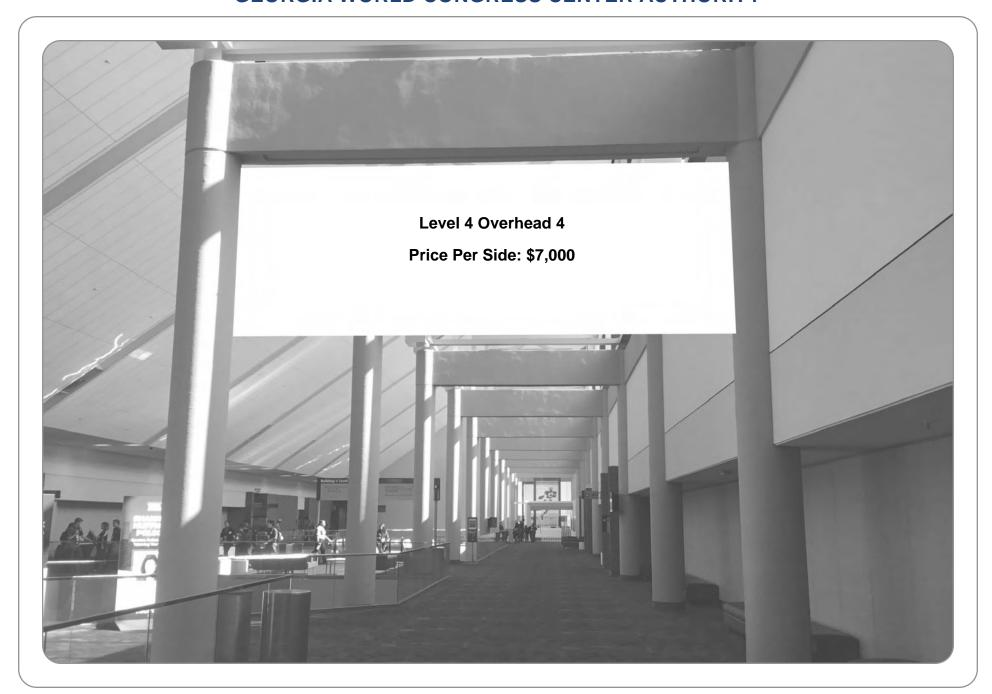
SECTION: A4B

LOCATION: Building A

BANNER: Level 4 Overhead 2

SIZE: 18' x 6'





LEVEL: 4

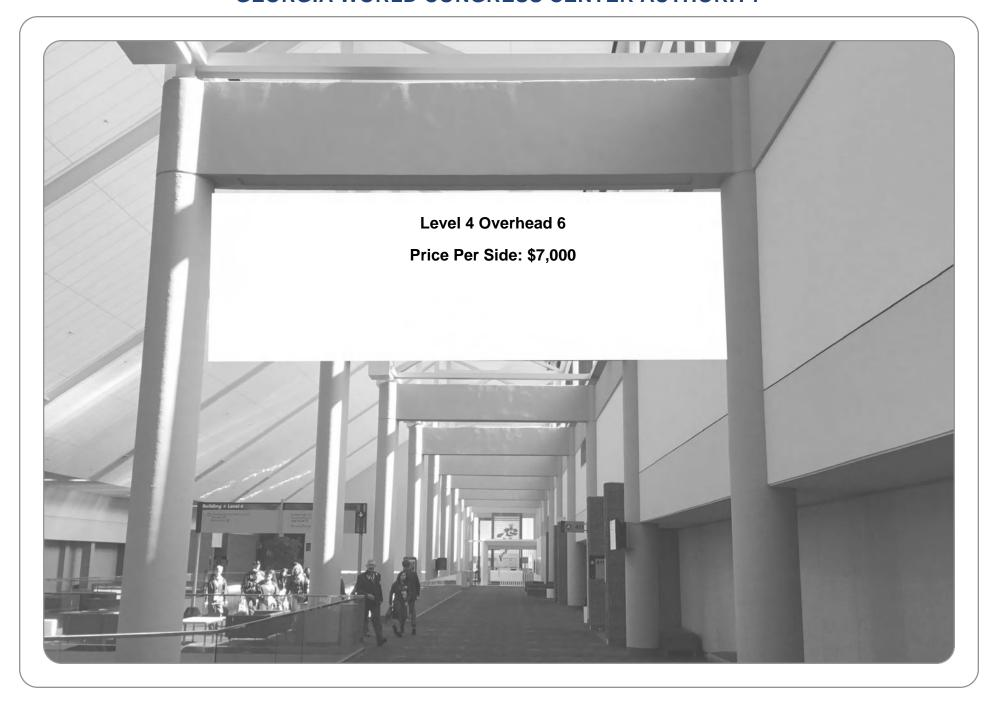


SECTION: A4B

LOCATION: Building A
BANNER: Level 4 Overhead 4

SIZE: 18' x 6'





LEVEL: 4




SECTION: A4B

LOCATION: Building A
BANNER: Level 4 Overhead 6

SIZE: 18' x 6'





LEVEL: 4




SECTION: A4B

LOCATION: Building A
BANNER: Level 4 Overhead 8

SIZE: 18' x 6'





LEVEL: 4



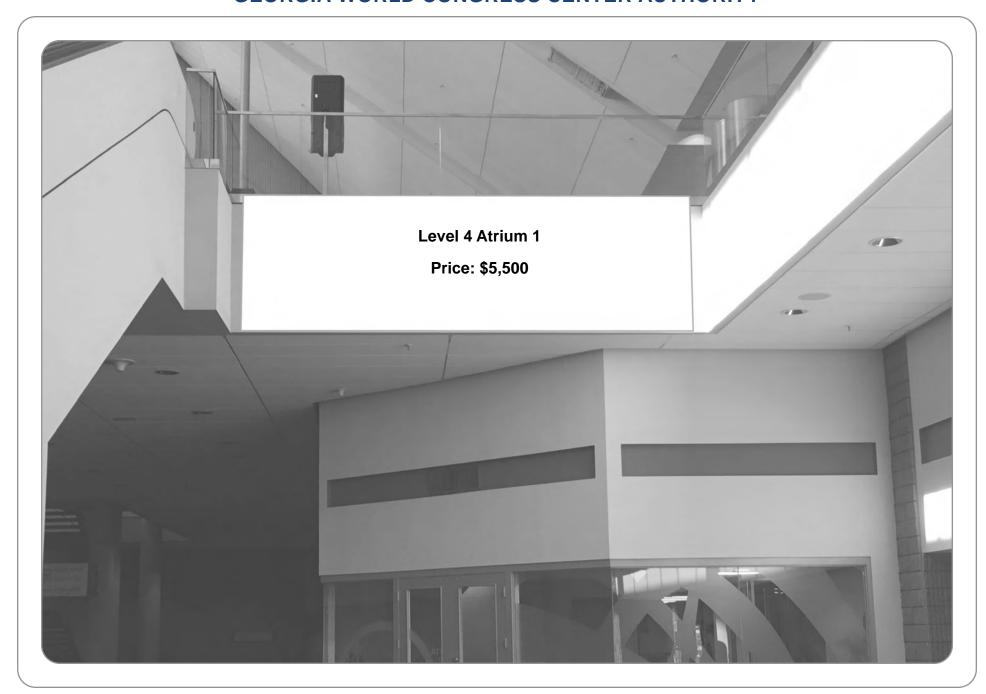
SECTION: A4B

LOCATION: Building A

BANNER: Level 4 Overhead 10

SIZE: 18' x 6'





LEVEL: 4




SECTION: A4A
LOCATION: Building A

BANNER: Level 4 Atrium 1

SIZE: 16' x 5'







SECTION: A4B


LEVEL: 4

LOCATION: Building A

BANNER: Level 4 Atrium 2 & Atrium 3

SIZE: 28' x 5' each (Can be combined 56' x 5')








SECTION: A4B LEVEL: 4

LOCATION: Building A

BANNER: Level 4 Atrium 4 & Atrium 5

SIZE: 20' x 5' each (Can be combined for 40' x 5')





LEVEL: 4




SECTION: A4B

LOCATION: Building A
BANNER: Level 4 Atrium 5

SIZE: 9' x 5'





LEVEL: 4




SECTION: A4B

LOCATION: Building A

BANNER: Level 4 Atrium 7.1 & 7.2

SIZE: 29' x 5' each








SECTION: A4B LEVEL: 4

LOCATION: Building A

BANNER: Level 4 Atrium 8.1 & Atrium 8.2

SIZE: 17' x 5' (Can be combined 35' x 5')





LEVEL: 4




SECTION: A4B
LOCATION: Building A

BANNER: Level 4 Atrium 9

SIZE: 37' x 5'





LEVEL: 4




SECTION: A4B

LOCATION: Building A
BANNER: Level 4 Atrium 10

SIZE: 26' x 5'





LEVEL: 4




SECTION: E1A

LOCATION: Building A

BANNER: Lobby 14

SIZE: 15' x 22'



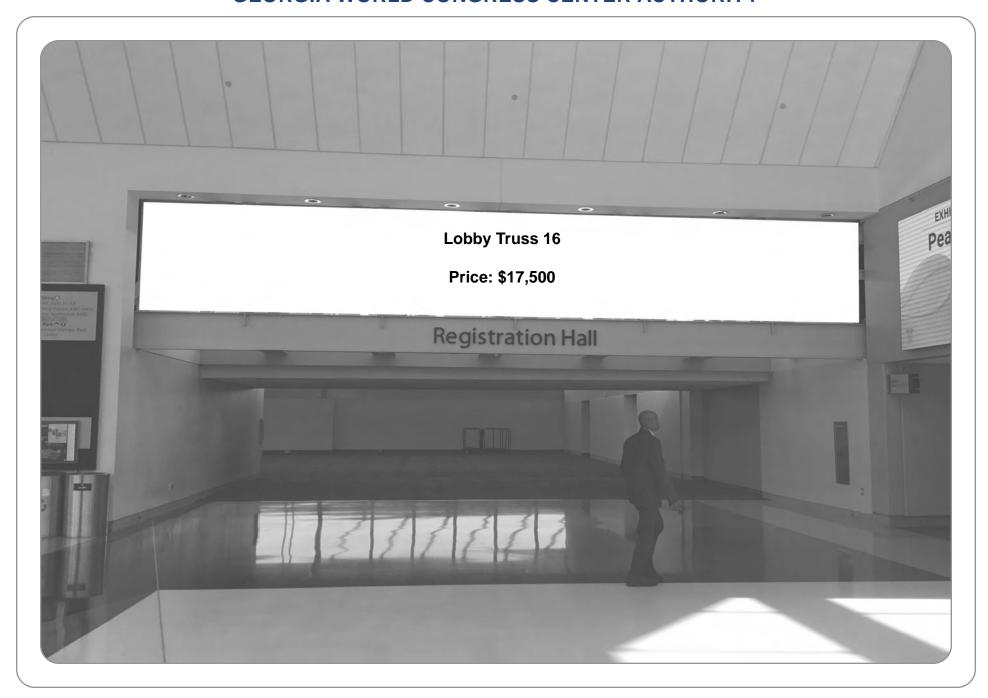




SECTION: **E1A**LOCATION: **Building A**

BANNER: Lobby 15
SIZE: 20' x 5'





LEVEL: 4



SECTION: E1A

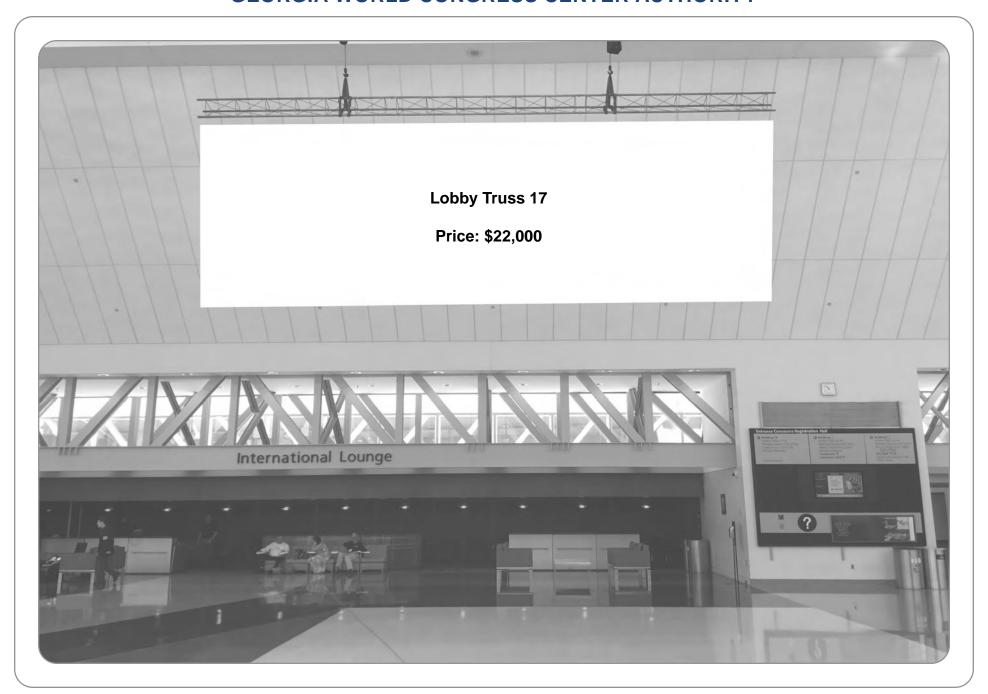
LOCATION: Building A
BANNER: Lobby Truss 16

SIZE: 35' x 7'

NOTES: Material: Vinyl banner, single sided. Pole pockets

top and bottom





LEVEL: 4




SECTION: E1A

LOCATION: Building A

BANNER: Lobby Truss 17

SIZE: 30' x 15'







SECTION: A1

LEVEL: 1

LOCATION: Building A

BANNER: Floor Markers - Assorted Sizes

SIZE: 2'x2', 3'x3', and 4'x4'

NOTES: Material: Floor cling, single sided.

Contact SECO to determine quantity available and location placement. Please note the section code A1, A3, or A4 when submitting requests.



OMNI HOTEL AT CNN CENTER - ATLANTA







SECTION: OMNI Hotel Opportunities LEVEL:

LOCATION: OMNI Hotel at CNN Center


BANNER: Elevator Door Clings and Window Clings


SIZE: Contact SECO for exact sizes.

NOTES: Eleveator Doors: Clings, single sided.
2 oppoortunities available.

Walkway Windows: Clings, single sided. 16 opportunities available.







Lobby Lightboxes

A quantity of 12 individual 10'x8' boxes are available. Note: 2 - 10'x8' units can be combined to make 1 - 20'x8' unit.

Single Options (based on availability)


Lobby Lightbox 1-12

Combined Unit Options (based on availability)

Lobby Lightboxes 1&2 Lobby Lightboxes 3&4 Lobby Lightboxes 5&6 Lobby Lightboxes 7&8 Lobby Lightboxes 9&10 Lobby Lightboxes 11&12

Exhibit Hall Lightboxes

A quantity of 20 individual 10'x8' boxes are available.





SECTION: A3

LOCATION: Building A

BANNER: Lobby Lightbox 10'
SIZE: 10' x 8' QTY: 12

LEVEL: 1

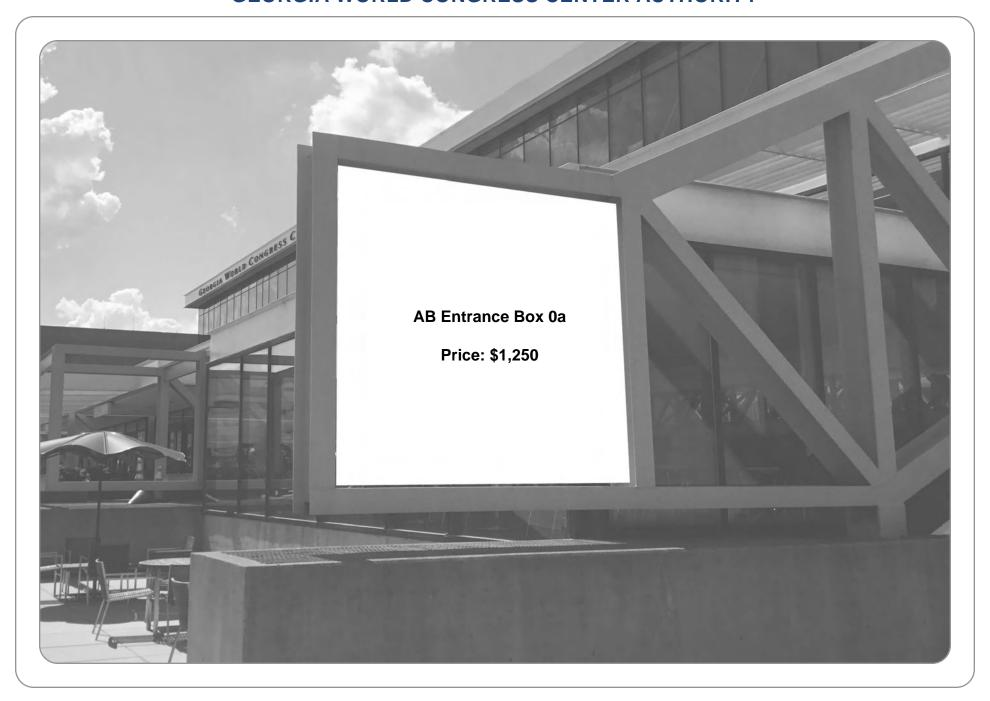
NOTES: Backlit Fabric Wall, single sided.

12 opportunities available in lobby.

A quantity of 2 - 10'x8' units can be combined to

make 1 - 20'x8' unit.





LEVEL: 4



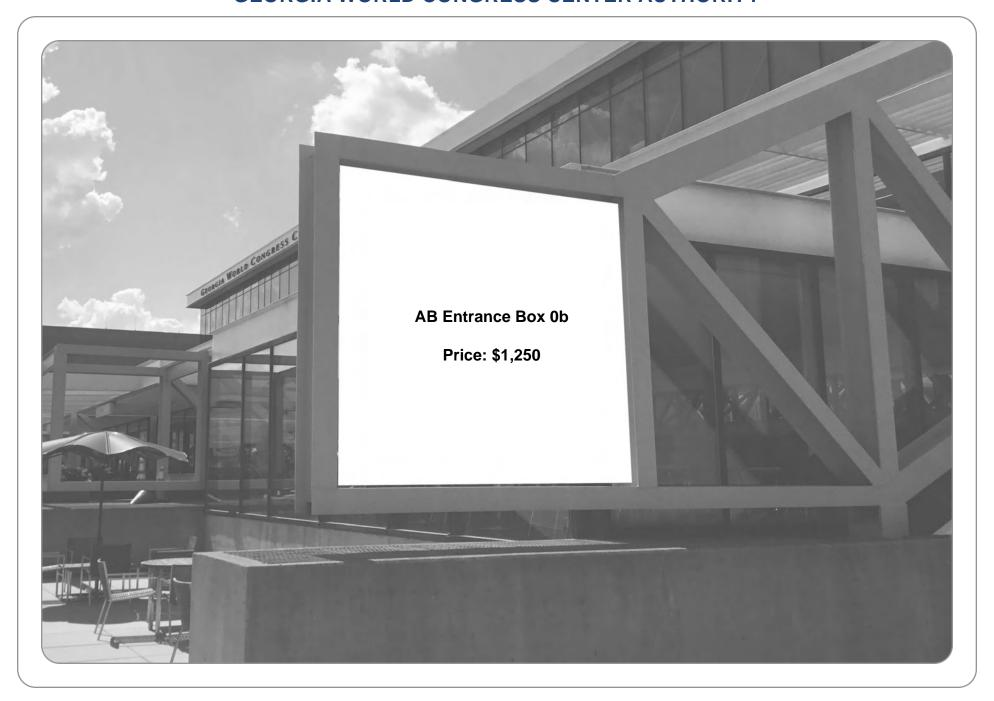
SECTION: E1A

LOCATION: Building A

BANNER: AB Entrance Box 0a

SIZE: 7'4"x7'4"





LEVEL: 4



SECTION: E1A


LOCATION: Building A

BANNER: AB Entrance Box 0b

SIZE: 7'4"x7'4"

NOTES: Material: Vinyl banner, double sided.

Pole pockets top and bottom



LEVEL: 4




SECTION: E1A

LOCATION: Building A
BANNER: AB Entrance Box 1

SIZE: **7'4"x7'4"**





LEVEL: 4




SECTION: **E1A**LOCATION: **Building A**

BANNER: AB Entrance Box 2

SIZE: 8'x6'





LEVEL: 4




SECTION: E1A

LOCATION: Building A

BANNER: AB Entrance Box 3

SIZE: **7'4"x7'4**"





LEVEL: 4



SECTION: E1A

LOCATION: Building A

BANNER: AB Entrance Box 4a

SIZE: **7'4"x7'4"**





LEVEL: 4



SECTION: E1A

LOCATION: Building A

BANNER: AB Entrance Box 4b

SIZE: **7'4"x7'4"**





LEVEL: 4



SECTION: E1A

LOCATION: Building A

BANNER: AB Entrance Box 5

SIZE: 7'4"x7'4"





Thank you for partnering with Shepard. For questions about this program, please contact your account executive or sales associate.

DISCLAIMER—Every effort has been made to ensure the accuracy of information contained within this program. However, no warranties, either expressed or implied, are made with respect to the photos included. All measurements are the recommended maximum substrate allowance for the areas in which they are provided. If information or execution of final product of any items listed are incorrect due to an error in obtained information, Shepard, its associates and the reflected facility are to be held harmless. In the rare occurrence of errors, Shepard will make their best efforts to update their program as well as work with all parties in correcting issues with produced graphic items. Expenses for newly produced graphics will need to be mutually agreed upon prior to reproduction of corrections or additional assets.